


#### **12. SETUP PHOTOS**

# ANTENNA PORT CONDUCTED RF MEASUREMENT SETUP




## RADIATED RF MEASUREMENT SETUP (BELOW 1 GHz)







### **RADIATED RF MEASUREMENT SETUP (ABOVE 1 GHz)**






### RADIATED RF MEASUREMENT SETUP FOR PORTABLE CONFIGURATION





Page 219 of 221



### **ENVIRONMENTAL CHAMBER PHOTO**



**END OF REPORT**